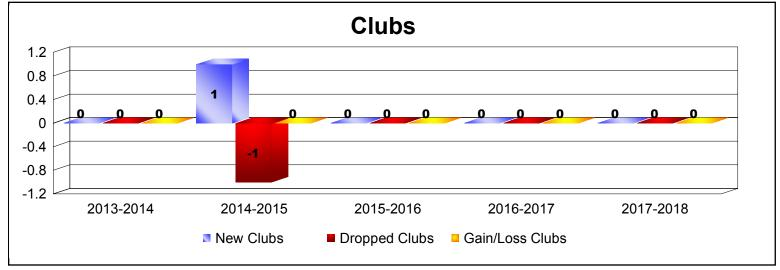
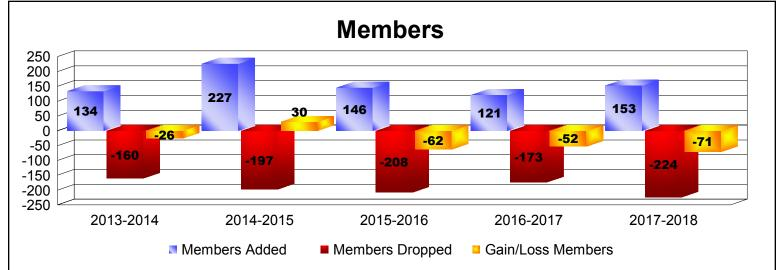
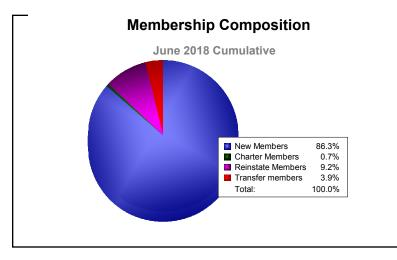
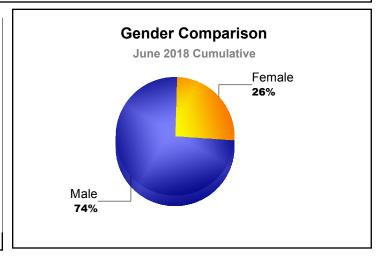
District 27 C2 As of June 2018 Cumulative

Year	New Clubs	Dropped Clubs	Gain/ Loss Clubs	New Members	Charter Members	Reinstate Members	Transfer Members	Total Member Added	Total Members Dropped	Gain/ Loss Members
2013-2014	0	0	0	127	1	6	0	134	-160	-26
2014-2015	1	-1	0	102	106	13	6	227	-197	30
2015-2016	0	0	0	135	0	10	1	146	-208	-62
2016-2017	0	0	0	103	1	14	3	121	-173	-52
2017-2018	0	0	0	132	1	14	6	153	-224	-71
Average	0	0	0	120	22	11	3	156	-192	-36









MBR0065 Page 1 of 1 8/27/2018 9:21:26AM